
# Paisley Designs Ideas for Your Next Embroidery Project

Paisley designs are a beautiful and versatile way to add a touch of elegance to any embroidery project. They can be used to create a variety of different looks, from traditional to modern, and they can be stitched on a variety of different fabrics.



## Beautiful Paisley Stitches: Paisley Designs Ideas for Your Embroidery Project: Paisley Designs Ideas

🚖 🚖 🚖 🚖 👌 5 out of 5	
Language	: English
File size	: 49902 KB
Text-to-Speech	: Enabled
Screen Reader	: Supported
Enhanced typesetting	: Enabled
Print length	: 76 pages
Lending	: Enabled



In this article, we'll explore some of the different ways you can use paisley designs in your embroidery, and we'll provide you with some tips on how to create your own unique paisley designs.

#### Different Ways to Use Paisley Designs in Your Embroidery

Paisley designs can be used in a variety of different ways in embroidery. Here are a few ideas:

- As a border: Paisley designs can be used to create a beautiful and elegant border for any embroidery project. You can stitch a single row of paisleys around the edge of your project, or you can create a more elaborate border by stitching multiple rows of paisleys.
- As a motif: Paisley designs can also be used as a motif in your embroidery projects. You can stitch a single paisley design in the center of your project, or you can scatter multiple paisley designs throughout your project.
- As a fill stitch: Paisley designs can also be used as a fill stitch. This is a great way to add texture and interest to your embroidery projects. You can stitch paisley designs in a variety of different colors and thread weights to create a variety of different looks.


#### **Tips for Creating Your Own Paisley Designs**

If you're interested in creating your own paisley designs, here are a few tips to get you started:

- Start with a basic shape. Paisley designs are based on a basic teardrop shape. Once you have a basic shape, you can start to add curves and flourishes to create your own unique design.
- Use a variety of stitches. There are a variety of different stitches that can be used to create paisley designs. Experiment with different stitches to see what creates the look you want.
- Add color. Paisley designs can be stitched in a variety of different colors. Use your imagination and experiment with different color combinations to create your own unique designs.

Paisley designs are a beautiful and versatile way to add a touch of elegance to any embroidery project. They can be used in a variety of different ways, and they can be created using a variety of different stitches and colors. If you're looking for a way to add a unique and personal touch to your next embroidery project, consider using paisley designs.


We hope this article has inspired you to start using paisley designs in your own embroidery projects. If you have any questions, please feel free to leave a comment below.



### Beautiful Paisley Stitches: Paisley Designs Ideas for Your Embroidery Project: Paisley Designs Ideas


****	5 out of 5
Language	: English
File size	: 49902 KB
Text-to-Speech	: Enabled
Screen Reader	: Supported
Enhanced typesetting : Enabled	
Print length	: 76 pages
Lending	: Enabled





# We Are Here To Hurt Each Other: A Deep Dive into the Brutality of Human Nature

Yes, I can help you with that. Here is an SEO-friendly HTML article including alt text. \*\*\*\* The human condition is a complex and often paradoxical one. We are capable of...



# Hannah Arendt: A Life in Dark Times

Hannah Arendt was a German-American political theorist, philosopher, and historian. She is best known for her work on totalitarianism, the nature of evil,...